Cumulative Reports



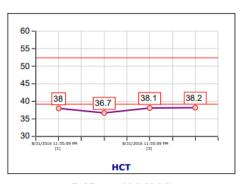
Select the **Cumulative Reporting** tab in the Patient Chart. Select the custom profile or individual tests.



Select the custom profile or individual tests. Enter the search criteria to include a data range or all dates, and the output view: Chart Analytes, Chart Dates, or Graph.

	Reference Range	8/31/2016 11:55:09 PM	8/31/2016 11:55:09 PM	8/31/2016 11:55:09 PM	8/31/2016 11:55:09 PM	
HCT	39.3-52.5 %	38.0	36.7	38.1	38.2	
HGB 12.3-17.0 gm/dl		12.6	11.8	12.2	12.9	
Potassium	3.3-5.3 mmol/L	5.0	5.9	5.1	4.8	

	нст	HGB	Potassium	
Reference Range	39.3-52.5 %	12.3-17.0 gm/dl	3.3-5.3 mmol/L	
8/31/2016 11:55:09 PM	38.2	12.9	4.8	
8/31/2016 11:55:09 PM	38.1	12.2	5.1	
8/31/2016 11:55:09 PM	36.7	11.8	5.9	
8/31/2016 11:55:09 PM	38.0	12.6	5.0	



Ref Range: 39.3-52.5 % Time Period: All

Global Results Search



Select **Global Results Search** from the Results menu. Select a saved search or enter new search criteria.



Individual results can also be **printed** from the HTML page.



Name	Requisition	Office Id	Birth Date	Phone	Provider	Test	Result	Coll Date	
enonymous>						Potassium	4.0	09/01/2016 17:40	0
<anonymous></anonymous>						Potassium	4.0	09/01/2016 17:38	0
<anonymous></anonymous>						Potassium	4.0	09/01/2016 17:38	0
<anonymous></anonymous>						Potassium	4.0	09/01/2016 17:37	0
<pre>conymous></pre>						Potassium	4.0	09/01/2016 17:36	0

Patient Identifiers can be **hidden** so that the report lists anonymous patients.



Brooklyn Navy Yard, Building 292, Suite 417 63 Flushing Avenue, Brooklyn, NY 11205 Phone. 718.435.7200 Fax. 718.435.0251 Email. info@shermanabramslab.com

www.ShermanAbrams.com

Copyright Notice

CareEvolve, 200 Riverfront Dr., Elmwood Park, NJ 07407 Copyright © 2019 CareEvolve. All rights reserved. This document is protected by the copyright laws as an unpublished work.



Quick Reference Guide





User Name:
Password:
Location:

View Results



The **Results Inbox** option under the Results header displays recent lab results.

When the cursor is placed over the patient's name, the tests included in the result will appear in a popup or 'bubble box'.

Red font = abnormal result
! = custom alert for the result



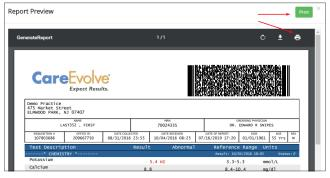
L	AST352, FIRST		MRN 70024335		ORDERING PHYSICIAN DR. EDWARD R SNIPES				
		DATE COLLECTED 8/31/2016 11:55:09 P				O.B. 1/1961	AGE 55 Wrs	SEX M	
Test Description			Results	Abnormal	Reference Range	Units	Lab	Not	
·····* CHEMISTRY *						(Status: F)		
Potassium			5.4	н	3.3-5.3	mmo	UL.		
Calcium			8.8		8.4-10.4	mg/i	ı		
Phosphorous			7.7	HI	2.6-4.5	mg/	dl		
·····* HEMATOLOGY *						(Status: F)		
HGB			8.9	LO	12.3-17.0	gm/	dl		
нст			29.5	LO	39.3-52.5	%			
* MISCELLANEOUS	*					(Status: F)		
VANCOMYCIN,TROUGH			9.1		SEE BELOW				
CALCIUM/PHOSPHORU	S PRODUCT		68		10-120			С	

View the test results by clicking on the patient's name. This transitions you to the patient's HTML **Result Details** page.

Single Result Printing



Click the printer icon in the Inbox, or the Print Result button from the patient's Result Details page.



After the report opens in PDF format, use the button or icon to print the report.

Batch Printing

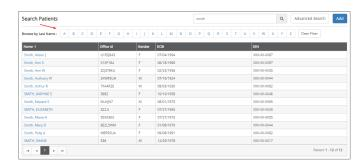


Select **Print Reports** in the Results menu header. Determine the report criteria and click the **Generate Reports** button.

Quick Patient Search



Click the **magnification glass icon** and type any variation of the patient's name.



Advanced Patient Search



Click the **magnification glass icon** and then the **Advanced Search** button.



Enter patient data and click Submit.



Select patient from the returned search, use the **Add** button to add a new patient, or use the **Back** button to search again.